Cache Design and Timing Analysis for Preemptive Multitasking Real-Time Uniprocessor Systems

> PhD Defense by Yudong Tan Advisor: Vincent J. Mooney III

Center for Research on Embedded Systems and Technology (CREST) School of Electrical and Computer Engineering Georgia Institute of Technology

2005-5-12

OUTLINE

Motivation Problem Statement Previous Work > WCRT Analysis Prioritized Cache Design Experiments for WCRT Analysis Experiments for Prioritized Cache > Conclusions > Publications

Motivation

 \succ Timing analysis are critical for real-time systems

> Correctness Functional ✓ Timing Hard real-time systems Strict timing constraints Robots, Mars Rover, Automobiles etc. Soft real-time system Less strict timing constraints A tighter schedule for QoS, utilization of resources Video/Audio applications etc. Worst Case Timing Analysis







Motivation

>An embedded real-time system integrates hardware and software. >Hardware has strict timing properties. ✓OS components: Lock Cache, DMMU, DDU, DAU etc. Applications: MPEG encoder/decoder, network etc. >Software is a problem for timing analysis. ✓ Flexible, easy to develop and upgrade ✓ Difficulties in timing analysis Reconfigurable Logic FFT ✓ Branches ✓ Pipelining Control **IDCT** DMA ✓ Cache Processo ✓ Out-of-order execution Analog ✓ … CPU Components L1 \$

I/O

Motivation

Software performance is affected by cache greatly.

➢Pros

Reduce memory access time

Accelerate execution in average

➢Cons

Memory access time is unpredictable.

 Cache interference among tasks complicates timing analysis.

Cache related timing analysis is needed.



OUTLINE

> Motivation Problem Statement Previous Work > WCRT Analysis Prioritized Cache Design Experiments for WCRT Analysis Experiments for Prioritized Cache > Conclusions > Publications



Terminology

Worst Case Execution Time (WCET)

- The time taken by a task to complete its computations in the worst case
- Worst Case Response Time (WCRT)
 - The time taken by a task from its arrival to its completion of computations in the worst case
- Cache Related Preemption Delay (CRPD)
 - Cache reload cost caused by cache interference between the preempted and the preempting task

Schedulability Analysis

The procedure performed to analyze if a feasible schedule exists for a particular real-time system under consideration.



Problem Statement

> Objective

- > WCRT analysis in a preemptive multi-tasking system
 - Including Cache Related Preemption Delay (CRPD)
 - Computationally efficient
 - Schedulability analysis
- Customizing cache to reduce cache interference
- WCRT analysis for the customized cache

Assumption

- Multi-tasking, Preemptive
- Uniprocessor, Unified L1 cache (Set Associative / Direct Mapped), Two-level memory hierarchy
 Fixed Priority Scheduling (e.g., RMS)



Five Major Contributions

- A novel approach is proposed to analyze inter-task cache interference.
 - ✓ Cache Index Induced Partition (CIIP)
- 2. Inter-task cache interference analysis is integrated with intra-task cache interference analysis.
- 3. Path analysis is used to improve cache interference analysis.
- 4. A new WCRT estimate formula is proposed.
 - Polynomial complexity vs. exponential complexity of the best known prior approach (Lee's approach)
 - Infeasible preemptions removed.
 - Tighter WCRT estimate
- A novel "prioritized cache" design is presented to reduce CRPD.
 - Task priority considered in cache partition allocation
 - WCRT analysis is applied to the prioritized cache.
 - Safer than benchmarking

ceorgiainstitute cruecinology

2005-5-12

OUTLINE

> Motivation Problem Statement Previous Work > WCRT Analysis Prioritized Cache Design Experiments for WCRT Analysis Experiments for Prioritized Cache > Conclusions > Publications

Previous Work

Cache-related static timing analysis >WCET analysis >WCRT analysis Cache usage customization Hardware cache partitioning Software cache customization >More predictable cache behavior Timing analysis for customized caches

Previous Work: WCET Analysis Static Analysis of Single Task Worst Case Execution Time (WCET) >SYMTA (SYMbolic Timing Analysis), [Wolf and Ernst] Extend basic blocks to Single Feasible Path Program Segments Reduce over-estimate of WCET on boundaries of basic blocks >Other WCET analysis approaches exist

ecorgiainstitute cruedinology

Previous Work: WCRT Analysis

Basic WCRT Analysis [Tindell] [Joseph & Pandya]
 WCRT Analysis without considering cache

Iterative calculation

 T_i All tasks in the system sorted in the descending order of their priorities. C_i WCET of T_i P_i Period of T_i , also defines the deadline hp(i) The set of tasks with higher priorities than T_i

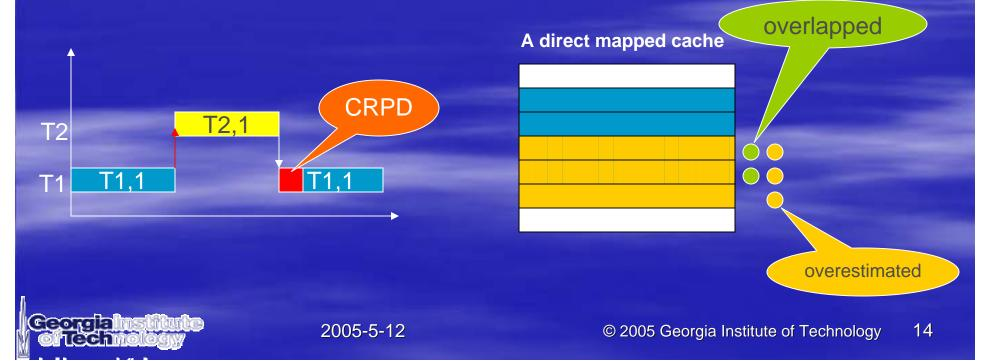
Response time

$$R_i^0 = C_i$$
$$R_i^k = C_i + \sum_{j \in hp(i)} \left[\frac{R_i^{k-1}}{P_j} \right] \times C_j$$

Previous Work: WCRT Analysis

A cache related WCRT analysis approach [Busquests-Mataix's et al.]

CRPD overestimated: all cache lines used by the preempting task have to be reloaded.



Previous Work: WCRT Analysis

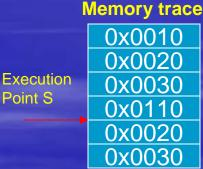
> Lee's Approach

- > Best known prior approach
- Intra-task eviction analysis CRPD related to each preemption
 - Reaching Memory Blocks (RMB)
 - ✓ all possible memory blocks that may reside in the cache when the task reaches an execution point s
 - Living Memory Blocks (LMB)
 - ✓ all possible memory blocks that may be one of the first *L* distinct references to the cache *after* execution point *s*, where *L* is the number of ways in the cache.
 - Useful memory blocks: memory blocks used before the preemption and requested after the preemption by the preempted task
 - Overestimate Not all useful memory blocks need to be reloaded.
- > ILP the number of preemptions
 - May include infeasible preemptions
 - All preemption scenario considered Exponential computational complexity
- Other WCRT analysis approaches

<u>Ceorelainstitute</u> cruechnology

2005-5-12

A direct mapped cache with 16 lines, 16 bytes in each line




RMB={0x0020,0x0030,0x0110} LMB={0x0020,0x0030) UMB={0x0020,0x0030}

Previous Work: WCRT Analysis Comparison with Prior Approach > Tighter CRPD estimate A formal analysis approach for inter-task cache eviction. ✓ No inter-task cache eviction analysis method proposed in Lee's approach Integration of inter- and intra-task cache eviction analysis ✓ Path analysis > Tighter WCRT estimate No infeasible preemptions ✓ Tighter CRPD > Less complex in computation Polynomial vs. Exponential



Previous Work: Customize Cache Usage (1)

- > Hardware approaches
 - > SMART (Strategic Memory Allocation for Real-Time
 - Systems) Cache [Kirk]
 - Assign cache lines to tasks according to their CPU utilization
 - Column Cache [Suh and Rudolph]
 - Cache is partitioned at the granularity of cache columns
 - Data cache only
 - Lock Cache [Maki], Data Cache Lock [Vera], Split Cache [Juan]
 - Compare the prioritized cache with prior hardware approaches
 - Partition a cache at the granularity of columns No need to change tag size
 - Assign cache partitions according to task priorities
 - Easy usage
 - ✓ Minor modification in the OS for transparent support
 - No specific instructions needed
 - > Apply to instruction caches and data caches
 - Formal WCRT analysis



A column: one way in a set associative cache

ceorriainstitute chechnology

Previous Work: Customize Cache Usage (2)

Software Approaches

Main idea: Manipulating memory-to-cache mapping

- Software-based cache partitioning approach [Wolfe]
- Customize memory-to-cache mapping [Wager]
- Societation Solution State And Annual States (Liedtke)

Compare the prioritized cache with prior software approaches

Do not need sophisticated modification of OS or compilers

Do not need to insert additional instructions to tasks

- Do not need to control memory-to-cache mapping directly
 - ✓ No problem with pre-compiled libraries
 - No additional memory fragmentation problem



2005-5-12

Previous Work: Timing Analysis for Customized Caches

> Average timing performance evaluation via benchmarking > MPEG [Dropsho] GZIP [Suh & Rudolph] Livermoreloop Fortran Kernels (LFK) [Maki] > No guarantee for worst case timing performance > Our approach: WCRT analysis for the prioritized cache > Provide a safe base for using a prioritized cache in a real-time system

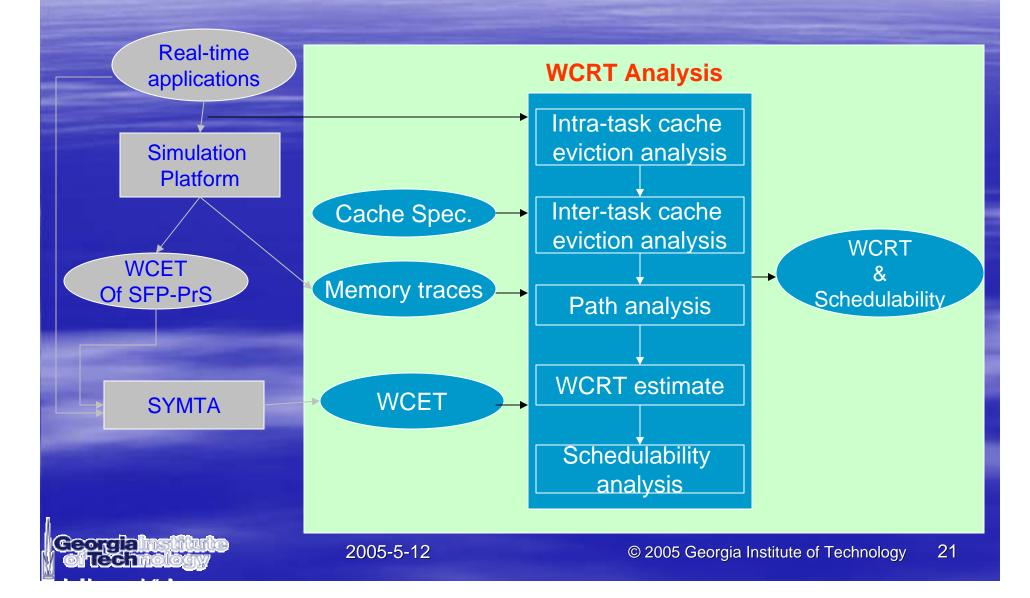


OUTLINE

> Motivation Problem Statement Previous Work > WCRT Analysis Prioritized Cache Design Experiments for WCRT Analysis Experiments for Prioritized Cache > Conclusions > Publications



Flow of Overall Approach



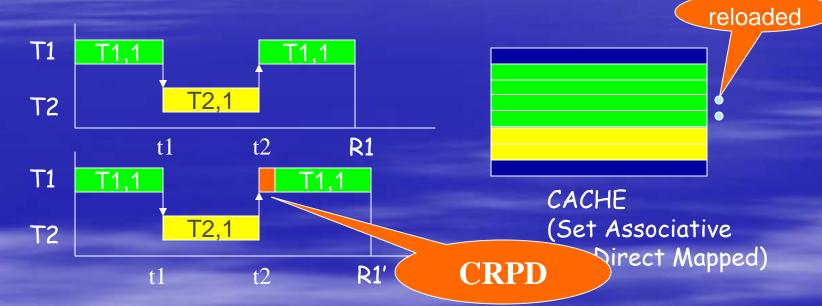
Cache Related Preemption Delay (CRPD)

 What causes CRPD?
 Cache interference between the preempted task and the preempting task – cache reload cost
 Why do cache lines need to be reloaded?
 Inter-task cache eviction
 Intra-task cache dependency



Inter-task Cache Eviction

Two Tasks: T1 and T2T2 has a higher priority than T1



Condition 1

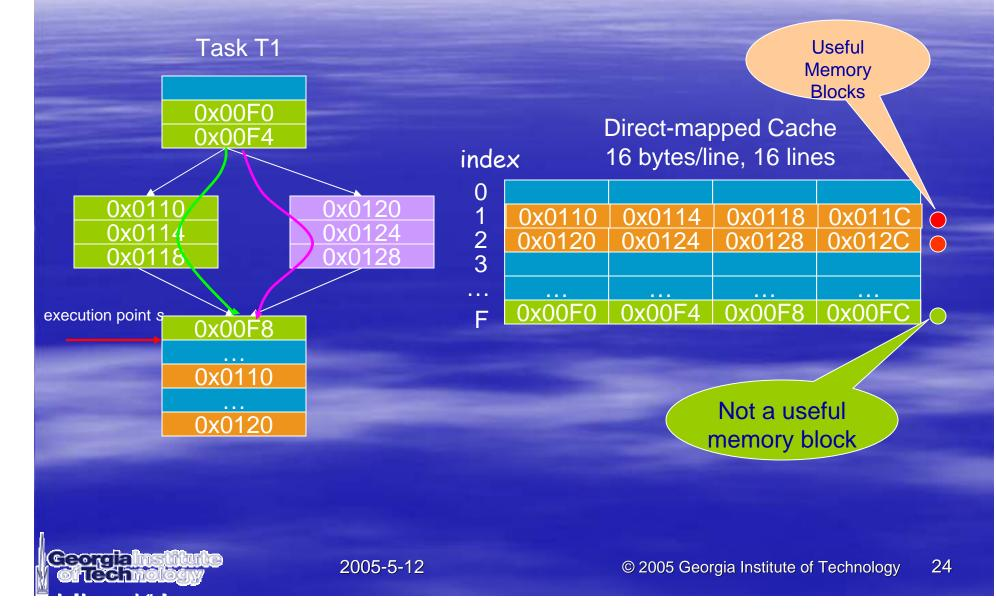
Only cache lines used by both the preempting and the preempted task possibly need to be reloaded.

ceorgialistitute critechnology

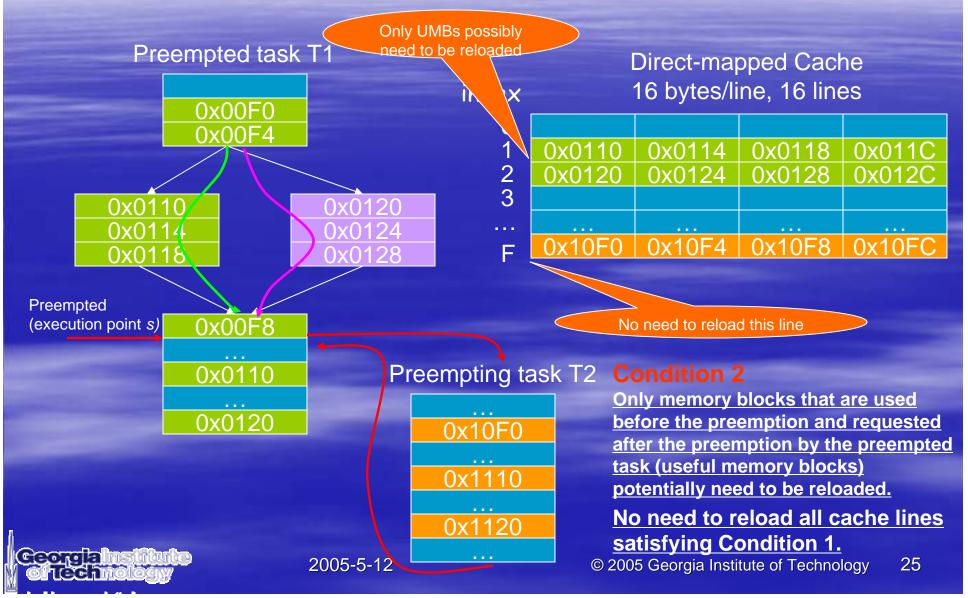
2005-5-12

© 2005 Georgia Institute of Technology 23

Intra-task Cache Dependency



Cache Interference Analysis by Using Intra-task Cache Dependency



Two Conditions for Cache Reload

Used by both the preempting and the preempted task.

Only cache lines in the intersection set of cache lines used by the preempting task and the preempted task.
 Loaded to the cache before the preemption and requested after the preemption by the preempted task.

> Only cache lines mapped from "useful memory blocks".



Inter-task Cache Eviction Analysis


Memory trace (No dynamic data allocation)

Memory vs. Cache

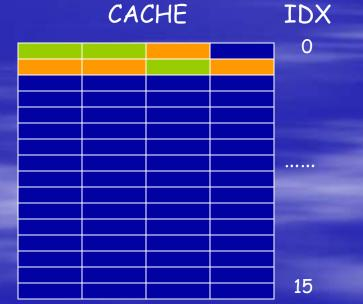
- > Index of a memory block vs. cache line
- Only memory blocks with the same index can possibly conflict in the cache.
- > An example

Two Sets of Memory Blocks: M1={0x700; 0x800; 0x710; 0x810; 0x910} M2={0x200; 0x310; 0x410; 0x510}

A 4-way set associative cache with 16 sets, each line has 16 bytes.



2005-5-12



Inter-task Cache Eviction (Cont.)

> Cache Index Induced Partition (CIIP)

- > Partition a memory block set according to their index
- > Memory blocks in the same partition have the same index.
- Cache eviction can only happen among memory blocks in the same partition.

An L-way set associative cache with N lines in each set.

$$M = \{m_0, m_1, ..., m_K\}$$

CIIP of M:
$$\hat{M} = \{\hat{m}_0, \hat{m}_1, ..., \hat{m}_{_{N-1}}\}$$

Where, $\hat{m}_i = \{m_j \in M \mid idx(m_j) = i\}$

> An example of CIIP

 $M_{1} = \{0x700; 0x800; 0x710; 0x810; 0x910\}$ $\hat{m}_{10} = \{0x700, 0x800\} \qquad \text{Index=0}$ $\hat{m}_{11} = \{0x710, 0x810, 0x910\} \qquad \text{Index=1}$ $\hat{M} = \{\hat{m}, \hat{m}\} = \{\{0x700; 0x800\} \neq 0x710; 0x810; 0x90\}$

 $\hat{\mathbf{M}}_1 = \{\hat{m}_{10}, \hat{m}_{11}\} = \{\{0x700; 0x800\}, \{0x710; 0x810; 0x910\}\}$

Inter-task Cache Eviction Analysis (Cont.)

Use CIIP to estimate the upper bound of inter-task cache eviction cost

$$M_1 = \{m_{10}, m_{11}, \dots, m_{1K_1}\} \quad \hat{M}_1 = \{\hat{m}_{10}, \hat{m}_{11}, \dots, \hat{m}_{1,N-1}\}$$

$$M_2 = \{m_{20}, m_{21}, \dots, m_{2K_2}\}$$
 $\hat{M}_2 = \{\hat{m}_{20}, \hat{m}_{21}, \dots, \hat{m}_{2,N-1}\}$

Upper bound on the number of memory blocks that possibly conflict in the cache:

$$S(M_1, M_2) = \sum_{r=0}^{N-1} \min(L, |\hat{m}_{1r}|, |\hat{m}_{2r}|)$$

Complexity: Linear to the number of memory blocks Contribution 1: A novel approach is proposed to analyze intertask cache interference.

ceorgia instituto oftechnology

2005-5-12

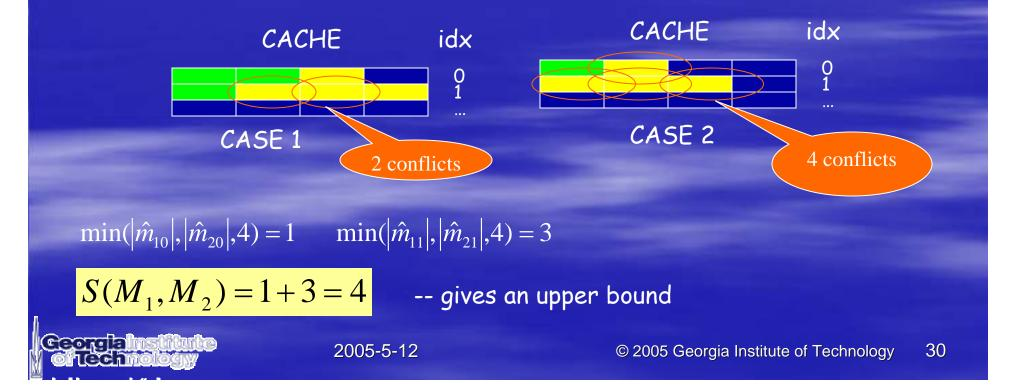
 Inter-task Cache Eviction Analysis (Cont.)

 > An example

 A 4-way SA cache with 16 sets, each line has 16 bytes.

 Two Sets of Memory Blocks:

 $M_1 = \{0x700; 0x800; 0x710; 0x810; 0x910\}$
 $\hat{M}_2 = \{0x200; 0x310; 0x410; 0x510\}$
 $\hat{M}_2 = \{\hat{m}_{20}, \hat{m}_{21}\} = \{\{0x200\}, \{0x310; 0x410; 0x510\}\}$



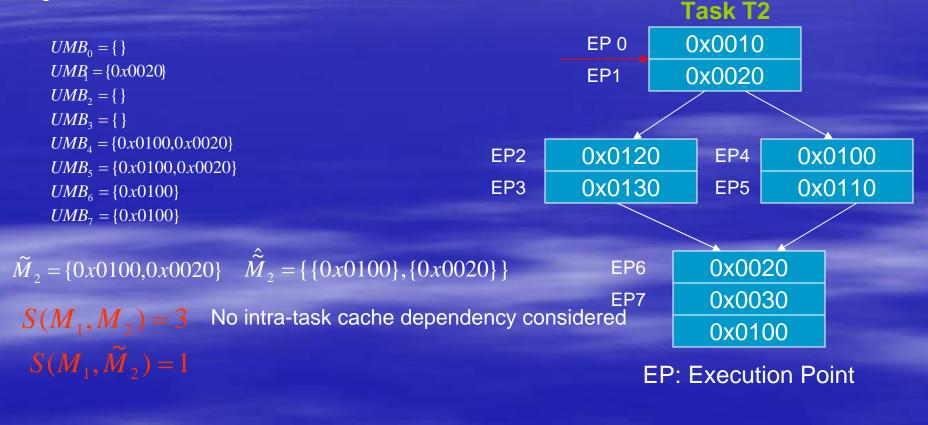
Intra-task Cache Eviction Analysis Useful Memory Blocks (UMB) at the execution point s Intersection of RMB and LMB at the execution point s \succ Only useful memory blocks need to be reloaded. Maximum Useful Memory Block Set (MUMBS) >The maximum set of UMB over all the execution points of a task



Integrate Inter- and Intra-task Cache **Eviction Analysis** Only useful memory blocks are potentially required to be reloaded. MUMBS of the preempted task is used in the CIIP calculation. $\hat{M}_1 = \{ m_{10}, m_{11}, \dots, m_{1K_1} \}$ $\hat{M}_1 = \{ \hat{m}_{10}, \hat{m}_{11}, \dots, \hat{m}_{1N-1} \}$ $M_2 = \{ m_{20}, m_{21}, \dots, m_{2K_2} \}$ $\hat{M}_2 = \{ \hat{m}_{20}, \hat{m}_{21}, \dots, \hat{m}_{2K_2} \}$ MUMBS $\widetilde{M}_{2} = \{\widetilde{m}_{20}, \widetilde{m}_{21}, ..., \widetilde{m}_{2K_{2}}\}$ $\hat{\widetilde{M}}_{2} = \{\hat{\widetilde{m}}_{20}, \hat{\widetilde{m}}_{21}, \dots, \hat{\widetilde{m}}_{2N-1}\}$ Without considering UMBs $S(M_1, M_2) = \sum_{r=1}^{N-1} \min(L, |\hat{m}_{1r}|, |\hat{m}_{2r}|)$ (1)With considering UMBs $S(M_1, \tilde{M}_2) = \sum_{r=1}^{N-1} \min(L, |\hat{m}_{1r}|, |\hat{\tilde{m}}_{2r}|)$ (2) $\widetilde{M}_2 \subset M_2 \implies S(M_1, \widetilde{M}_2) \leq S(M_1, M_2)$ Contribution 2: Inter-task cache interference analysis is integrated with intra-task cache interference analysis. 2005-5-12 © 2005 Georgia Institute of Technology 32

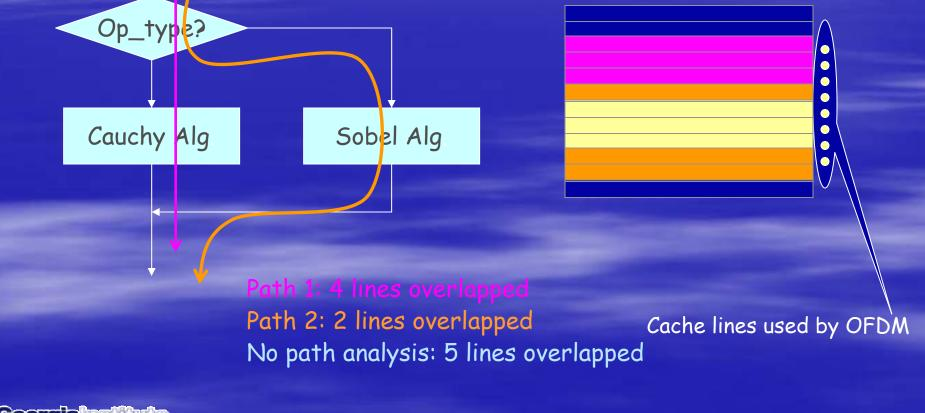
An Example

A direct mapped cache (*L*=1) with 16 lines, 16 bytes in each line $M_1 = \{0x1010, 0x1020, 0x1030\}$ $\hat{M}_1 = \{\{0x1010\}, \{0x1020\}, \{0x1030\}\}$ $M_2 = \{0x0010, 0x0020, 0x0030, 0x0100, 0x0110, 0x0120, 0x0130\}$ $\hat{M}_2 = \{\{0x0100\}, \{0x0010, 0x0110\}, \{0x0020, 0x0120\}, \{0x0030, 0x0130\}\}$



Path Analysis

A real application may have multiple feasible paths. An example: T1 - An Edge Detection application with two algorithms. T2 - OFDM, lower priority



2005-5-12

34

CACHE

Path Analysis (Cont.)

 \succ Two tasks: $T_i T_j$

 T_j has multiple paths, Pa_i^k

 M_{j}^{k} Memory set accessed by T_{j} when it runs along path Pa_{i}^{k} $ilde{M}_{i}$ The MUMBS of T_{i}

Cost of a path in T_j $C(Pa_j^k) = S(\tilde{M}_i, M_j^k) = \sum_{r=0}^{N-1} \min(L, |\hat{\tilde{m}}_{i,r}|, |\hat{m}_{j,r}^k|)$ The problem is converted to find the worst path in T_j Worst MUMBS Path Pa_j^{WMP} Memory set M_j^{WMP}

We search all possible paths in T_i

Contribution 3: Path analysis is used to improve cache interference analysis.

Ceorgiainstitute oftechnology

2005-5-12

© 2005 Georgia Institute of Technology 35

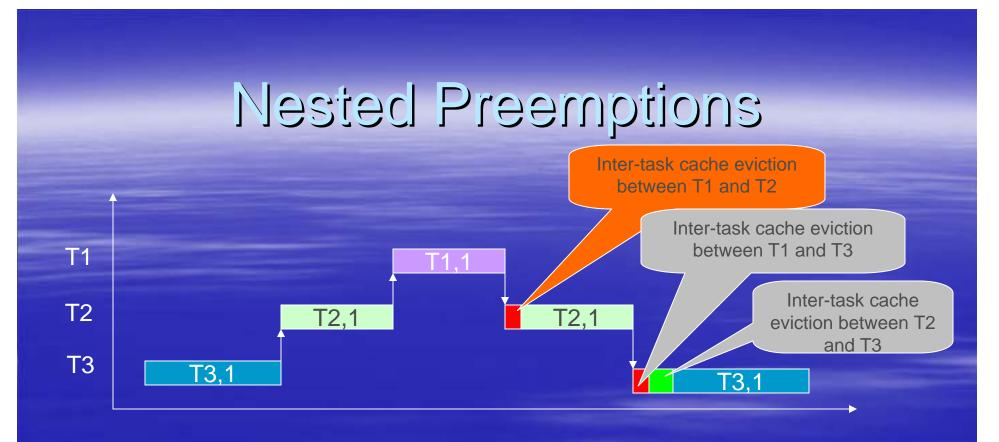
CRPD Estimate

CRPD estimate

Fixed cache miss penalty
Two tasks T1 and T2, T2 has a higher priority than T1.
Memory trace M1 and M2

 $CRPD(T_i, T_j) = C(Pa_j^{WMP}) \times C_{miss}$





By considering nested preemptions:

$$C(Pa_{j}^{k}) = S(\bigcup_{l=j+1}^{i} \widetilde{M}_{l}, M_{j}^{k}) = \sum_{r=0}^{N-1} \min(L, \left|\bigcup_{l=j+1}^{i} \widehat{\tilde{m}}_{l,r}\right|, \left|\widehat{m}_{j,r}^{k}\right|)$$
$$CRPD(T_{i}, T_{j}) = C(Pa_{j}^{WMP}) \times C_{miss}$$

Ceorgialnstitute oftechnology

2005-5-12

© 2005 Georgia Institute of Technology 37

Improved WCRT Analysis

 $R_i^0 = C_i$

WCRT without CRPD > WCRT with CRPD

$$=C_i + \sum_{j \in hp(i)} \left| \frac{R_i^{k-1}}{P_j} \right| \times C_j \qquad \qquad R_i^k = C_i + \sum_{j \in hp(i)} \left| \frac{R_i^{k-1}}{P_j} \right| \times (C_j + CRPD(T_i, T_j) + 2C_j)$$

Twice Context Switch: one for preemption and one for resuming > An example

$$\begin{array}{|c|c|c|c|c|c|c|}\hline Task & WCET & Period \\\hline T1 & 5 & 30 \\\hline T2 & 49 & 100 \\\hline C_{cs} = 1 \\\hline C_{cs} =$$

 $R_i^0 = C_i$

 R_i^k

Improved WCRT Analysis (Cont.) WCRT estimated for each task in the descending. order of priorities of tasks Computational Complexity \succ The number of iterations for each task is bounded by P_i / P_0 > The computational complexity in each iteration is proportional to the number of tasks. > All tasks except the task with the highest priority need to be estimated. > The total computation complexity is $O(n^2)$, where *n* is the number of tasks.

Contribution 4: A new WCRT estimate formula is proposed.



Improved WCRT Analysis (Cont.)

Comparison of computation complexity
 Lee's approach: Exponential

 All preemption scenarios have to be considered by using ILP.

 Our approach: Polynomial

 CRPD covers the nested preemptions
 No need to explore all preemption scenarios.



Schedulability

The tasks are schedulable if:
 The iteration above converges.
 The WCRT of all tasks are less than their periods.



OUTLINE

> Motivation Problem Statement Previous Work > WCRT Analysis Prioritized Cache Design Experiments for WCRT Analysis Experiments for Prioritized Cache > Conclusions > Publications



Prioritized Cache

> Motivation

- Customize cache allocation policy in order to reduce cache interference
- High priority tasks are more critical and thus requires priority in using resources such as CPU and cache.

Main design ideas

- Partition a cache at the granularity of columns
 - ✓ No need to change tag size
- Use task priority to allocate cache partitions.
 - Partitions owned by low priority tasks can be used by high priority tasks.
 - Partitions owned by high priority tasks cannot be used by low priority tasks.
 - Partitions are released when tasks are completed.
- Shared columns
 - Prevent that some tasks do not have cache to use.
 - Shared columns can be used by all tasks.

Contribution 5: A novel "prioritized cache" design is presented to reduce



2005-5-12

Example

Two applications
 OFDM
 A Mobile Robot Control Application (MR)
 MR has a higher priority than OFDM.
 A 4-way set-associative cache

A prioritized cache with 4 columns

OFDM runs. MR runs. OFDM is completed. MR is completed.

Column 1	Column 2	Column 3	Column 4

<u>Ceorgla Institute</u> oftechnology

Hardware Design

A variant of a set associative cache

- Additional registers
 - Column Priority Table (CPT)
 - Column Owner Table (COT)
 - Column Sharing Register (CSR)
 - Current Task Register (CTR)
 - Current Task Priority Register (CTPR)
- Customized Controller

	Column 1	Column2	Column 3	Column 4		
СРТ						
COT						
CSR						
CTR		CTPR				
С	Customized Cache Controller					

Software Support

> APIs for direct control

- > Set_tid_pri();
- > Set_column_shared()
- > Release_column();

```
Modify the OS slightly for transparent support
void reschedule(void)
{
disable_interrupt();
...
contextswitch();
Set_tid_pri(current_task->tid,current_task->pri);
```

```
enable_interrupt();
```

ceorgia institute oftechnology

2005-5-12

WCRT Analysis for a Prioritized Cache

WCRT estimate formula remains the same.

 $\begin{aligned} R_i^0 &= C_i; \\ R_i^1 &= C_i + \sum_{j=0}^{i-1} \left\lceil \frac{R_i^0}{P_j} \right\rceil \times (C_j + CRPD(T_i, T_j) + 2C_{cs}) \\ \dots \\ R_i^k &= C_i + \sum_{j=0}^{i-1} \left\lceil \frac{R_i^{k-1}}{P_j} \right\rceil \times (C_j + CRPD(T_i, T_j) + 2C_{cs}) \end{aligned}$

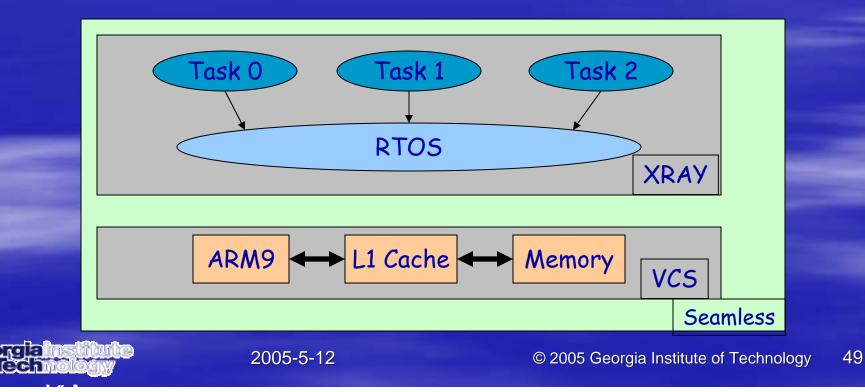
- $C_{pre}(T_i, T_j)$ (CRPD) depends on cache partitions.
 - Not using shared cache partitions: CRPD=0
 - Using shared cache partitions: CRPD analysis.
 - Include CRPD in WCRT
- Comparison with benchmarking
 - The worst case
- Safer for real-time systems 2005-5-12

OUTLINE

> Motivation Problem Statement Previous Work > WCRT Analysis Prioritized Cache Design Experiments for WCRT Analysis Experiments for Prioritized Cache > Conclusions > Publications

Experiment

- Simulation Architecture
 - > ARM9TDMI
 - > 32KB 4-way set associative cache, 16 bytes in each cache line
 - > Two-level memory hierarchy
 - > Atalanta RTOS developed at Georgia Tech
 - Seamless CVE for simulation



Experiment

Five approaches

App1 (Busquests-Mataix's method): All cache lines used by preempting task are reloaded for a preemption.

App2: Inter-task cache eviction analysis only.
 App3: Intra-task cache eviction analysis only.
 App4: Lee's Approach

App5: Intra-task cache eviction analysis, Intertask cache eviction analysis plus path analysis (our approach).



Experiment I

> A mobile robot application with three tasks (GTMRL)

- Edge Detection (ED)
- Mobile Robot control (MR)
- > OFDM for communication

Task	Period (us)	Priority
OFDM	40000	4
ED	6500	3
MR	3500	2





Results of Experiment I

Three types of preemption

- ED preempted by MR
- > OFDM preempted by MR
- > OFDM preempted by ED

Estimate of the number of cache lines to be reloaded

preemptions	App.1	App.2	App.3	App.4	App.5
ED by MR	245	134	187	118	88
OFDM by MR	254	172	187	135	98
OFDM by ED	245	87	106	85	81

Results of Experiment I

> WCRT estimates

> A5 vs. A4, up to 24% reduction in WCRT estimate

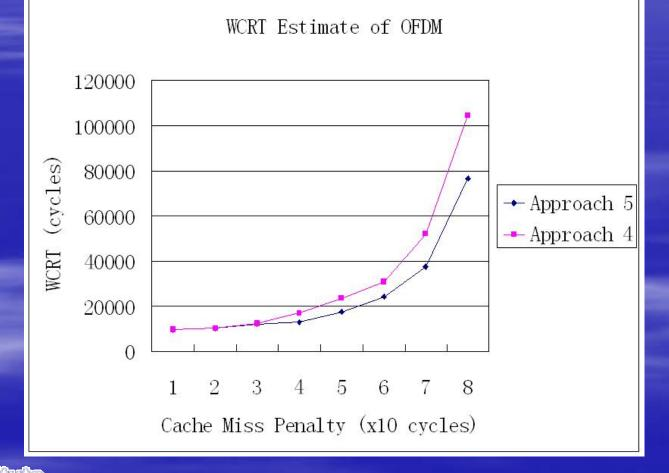
Cach miss penal	Task	A1	A2	A3	A4	A5
10	OFDM	9847	9771	9789	9764	9684
	ED	2567	2409	2428	2407	2403
20	OFDM	12510	12242	12378	10424	10264
	ED	2812	2496	2534	2492	2484
30	OFDM	23501	19249	17244	12468	12258
-	ED	3057	2583	2640	2577	2565
40	OFDM	45216	31284	30532	16952	12966
	ED	3302	2670	2746	2662	2646

<u>Ceorgiainstitute</u> oftechnology

© 2005 Georgia Institute of Technology 53

Results of Experiment I

Cache miss penalty changes from 10 clock cycles to 80 clock cycles WCRT estimate reduction up to 28%



Experiment II

 DSP application
 Adaptive Differential Pulse Coding Modulation Coder (ADPCMC)
 ADPCM Decoder (ADPCMD)
 Inverse Discrete Cosine Transform (IDCT)

Task	Period (us)	Priority
IDCT	4500	2
ADPCMD	10000	3
ADPCMC	50000	4

<u>Ceorgiainstitute</u> oftechnology

Results of Experiment II

- Three types of preemption
 ADPCMD preempted by IDCT
 ADPCMC preempted IDCT
 - ADPCMC preempted by ADPCMD

Estimate of the number of cache lines to be reloaded

preemptions	App.1	App.2	App.3	App.4	App.5
ADPCMD by IDCT	249	68	98	64	56
ADPCMC by IDCT	220	114	98	92	64
ADPCMC by ADPCMD	183	58	89	55	46

Results of Experiment II

WCRT estimates

- > The number of cache conflicts is small.
- > No big difference between A4 and A5.

Cache impact on WCRT relates to the number of cache conflicts and cache miss penalty.

Cache miss penalty	Task	A1	A2	A3	A4	A5
10	ADPCMC	35742	35701	35071	35027	34676
	ADPCMD	6565	6315	6377	6309	6291
20	ADPCMC	48528	38687	37987	35983	34967
	ADPCMD	6931	6431	6555	6419	6383
30	ADPCMC	88606	39555	39055	38911	38779
	ADPCMD	7297	6547	6733	6529	6475
40	ADPCMC	359239	48714	47722	39931	39755
	ADPCMD	7663	6663	6911	6639	6567

ceorglainstitute oftechnology

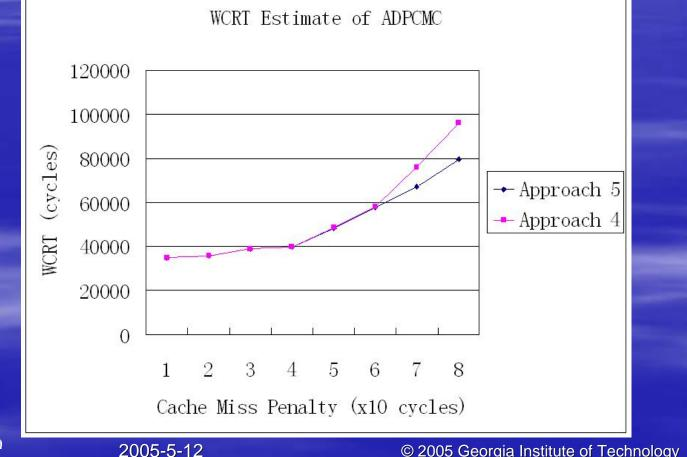
© 2005 Georgia Institute of Technology 57

Results of Experiment II

Change cache miss penalty from 10 clock cycles to 80 clock cycles

WCRT estimate reduction up to 18%

Cache-related WCRT analysis is useful only when cache conflicts have a great impact on WCRT.



Experiment III



Tasks	MR	IDCT	ED	ADPCMD	OFDM	ADPCMC
Period (cycles)	7000	9000	13000	20000	40000	50000
Priorities	2	3	4	5	6	7

Results of Experiment III

WCRT Estimate of ADPCMC: a reduction up to 32% if comparing A5 with A4

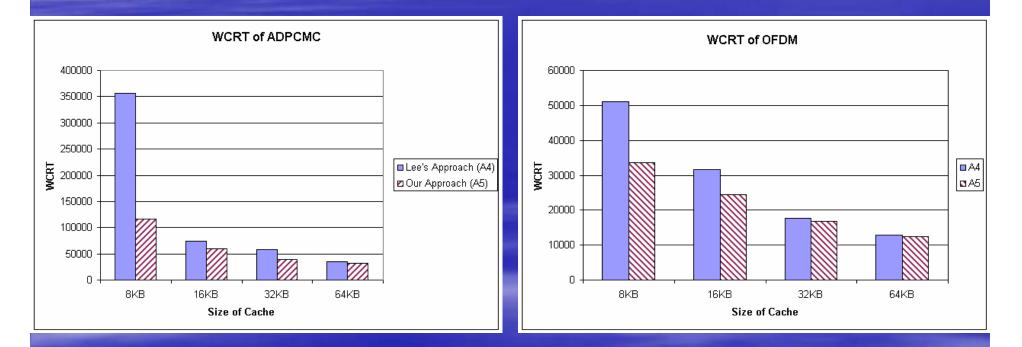
Cache Miss Penalty	A1	A2	A3	A4	A5
10	51434	34163	34591	33893	33507
20	75201	51452	57650	38431	34685
30	232903	59482	74020	58099	38905
40		75073	114209	69495	58142

WCRT Estimate of OFDM: a reduction up to 18% if comparing A5 with A4

Cache Miss Penalty	A1	A2	A3	A4	A5
10	16901	16551	17050	16496	16330
20	25904	17199	17242	17001	16757
30	50831	17847	17750	17699	17184
40	116464	34694	27718	25615	17611

Ceorgialnstitute oftechnology Vary cache size from 8KB to 64KB (A4 vs. A5)
 Cache conflict has a bigger impact on WCRT when the cache is small.

Results of Experiment III



61

© 2005 Georgia Institute of Technology

2005-5-12



Experiment IV

Show the affects of infeasible preemptions in Lee's approach

> Use the same tasks specified in Lee's experiments

Compute the WCRT with our WCRT estimate formula

Task	Period	WCET
FFT	320,000	$60,234 + 280 \times C_{miss}$
LUD	1, 120, 000	$255,998 + 364 \times C_{miss}$
LMS	1,920,000	$365,893 + 474 \times C_{miss}$
FIR	25,600,000	$557, 589 + 405 \times C_{miss}$

Cache miss penalty = 100 cycles (used in Lee's experiment) WCRT of FIR with Lee's Approach=5,323,620 cycles WCRT of FIR with our approach (Approach 5) =3,778,075 cycles Reduction in WCRT estimate = 29%

ceorgiainstituto oftechnology

2005-5-12

OUTLINE

> Motivation Problem Statement Previous Work > WCRT Analysis Experiments for WCRT Analysis Prioritized Cache Design Experiments for Prioritized Cache > Conclusions > Publications



Experiment



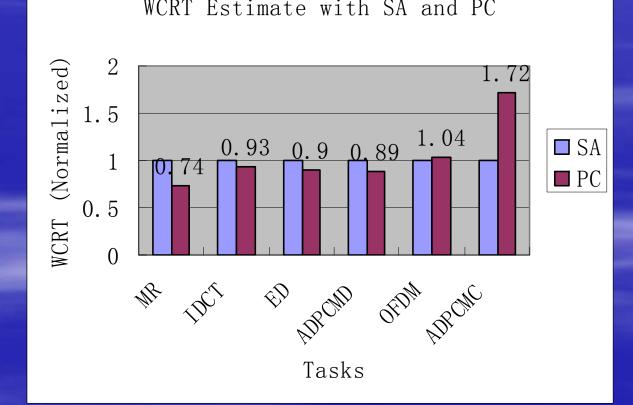
Tasks	MR	IDCT	ED	ADPCMD	OFDM	ADPCMC
Period (cycles)	7000	9000	13000	20000	40000	50000
Priorities	2	3	4	5	6	7

Cache miss penalty: 30 clock cycles
 Cache parameters:
 > 32KB, 16 bytes in each cache line
 > 8 ways, 2 way shared



Experiment

WCRT estimate of high priority tasks are reduced by up to 26% (our WCRT analysis approach) WCRT of low priority tasks increases.



WCRT Estimate with SA and PC

2005-5-12

65 © 2005 Georgia Institute of Technology

OUTLINE

> Motivation Problem Statement Previous Work > WCRT Analysis Experiments for WCRT Analysis Prioritized Cache Design Experiments for Prioritized Cache > Conclusions > Publications

Five Major Contributions

- A novel approach is proposed to analyze inter-task cache interference.
- Inter-task cache interference analysis is integrated with intra-task cache interference analysis.
- Path analysis is used to improve cache interference analysis.
- A new WCRT estimate formula is proposed.
 A novel "prioritized cache" design is presented to reduce CRPD.



Conclusion

Our WCRT analysis approach can tighten WCRT estimates effectively. > More precise in estimating CRPD > No overestimate caused by infeasible preemptions Less complex in computation The prioritized cache can reduce cache conflicts significantly. Easy to use Cache behavior simplified > WCRT of high priority tasks tightened at the cost of the performance of low priority tasks



Publications Accepted and/or in Print

- 1. Y. Tan and V. J. Mooney, "WCRT Analysis for a Unified Prioritized Cache," to appear in *Proceedings of Languages, Compilers and Tools for Embedded Systems (LCTES'05)*, June 2005 (acceptance email received in March of 2005).
- 2. Y. Tan and V. J. Mooney "Integrating intra- and inter-task cache eviction analysis for preemptive multi-tasking real-time systems," *Proceedings of International Workshop on Software and Compilers for Embedded Systems (SCOPES 2004)*, pp. 200-206, September 2004.
- **3. Y. Tan** and V. J. Mooney, "Timing Analysis for Preemptive Multi-tasking Real-time Systems with Caches," *Proceedings of Design, Automation and Test in Europe (DATE'04)*, pp. 1034-1039, February 2004.
- 4. Y.Tan and V. J. Mooney, "A Prioritized Cache for Multi-tasking Real-Time Systems," *Proceedings of the 11th Workshop on Synthesis And System Integration of Mixed Information technologies (SASIMI'03)*, pp. 168-175, April 2003.
- **5. Y. Tan** and V. J. Mooney "Timing Analysis for Preemptive Multi-tasking Real-time Systems with Caches," Tech. Rep. GIT-CC-04-02, College of Computing, Georgia Institute of Technology, Atlanta, GA. February 2003.
- 6. P. Shiu, **Y. Tan** and V. J. Mooney "A Novel Parallel Deadlock Detection Algorithm and Architecture," *9th International Workshop on Hardware/Software Co-Design (CODES'01)*, pp. 30-36, April 2001.

Publications Under Review

1. Y. Tan and V. J. Mooney, "Timing Analysis for Preemptive Multi-tasking Real-time Systems with Caches," submitted to *ACM TECS* on February, 2005.



2005-5-12

Thank you!



2005-5-12

Previous Work: WCRT Analysis

ILP based approach [Tomiyama]
 Only address a direct mapped instruction cache
 Data cache and set associative caches are not considered.
 Comparison with prior work
 CRPD is included in WCRT analysis.
 CRPD is tightened significantly.

 Inter-task and intra-task cache eviction analysis
 Path analysis

 Our approach can be applied to direct mapped cache and set associative cache, or instruction cache and data

ceorgialnstituto oftechnology

cache.

Previous Work: Customize Cache Usage (1)

> Hardware approaches

- > SMART (Strategic Memory Allocation for Real-Time Systems) Cache [Kirk] Assign cache lines to tasks according to their CPU utilization
- Column Cache [Suh and Rudolph]
 - Cache is partitioned at the granularity of cache columns
 - Data cache only
- Lock Cache [Maki]
 - Specific instructions are used to lock each individual data
 - ✓ Not easy to use in instruction caches
- Data Cache Lock [Vera]
- Split Cache [Juan]
 - Partition a cache at a very fine granularity (as small as one cache line)
 - More hardware overhead (increased tag size etc.)
- Compare the prioritized cache with prior hardware approaches
 - Partition a cache at the granularity of columns No need to change tag size
 - Assign cache partitions according to task priorities
 - High priority tasks are more critical.
 - Easy usage
 - Minor modification in the OS for transparent support
 - No specific instructions needed
- Apply to instruction caches and data caches © 2005 Georgia Institute of Technology

ormal WCRT analysis

Previous Work: Customize Cache Usage

Software Approaches

- Software-based cache partitioning approach [Wolfe]
 - Scatter memory locations used by a task in the address space to avoid cache interference
 - Memory fragmentation issue
 - Compiler support needed [Muller]
 - Additional instruction for memory manipulation generated by the compiler
- Customize memory-to-cache mapping [Wager]
 - Additional instructions introduced to remap memory
- OS-Controlled Cache Predictability [Liedtke]
 ✓ Memory remapping transparently supported by OS
- Combination of hardware cache partitioning and a custom compiler [May]

Compare the prioritized cache with prior software approaches

- > Do not need sophisticated modification of OS or compilers
- Do not need to control memory-to-cache mapping directly
 - ✓ No problem with pre-compiled libraries
 - No additional memory fragmentation problem

<u>ceorialnstitute</u> oftechnology

2005-5-12

Dynamic Memory Allocation

Issues

- Memory locations unknown
- Memory allocation time unpredictable

Confining memory locations

- Allocate a group of memory regions first with memory address known in advance
- Confine memory allocation in pre-allocated memory regions
- Analyze worst case memory-to-cache mapping
- Using hardware memory management unit
 - > DMMU
 - Memory allocation time known

Benefits of using a prioritized cache

No need to assume cold cache start except for the first run
 Warm the cache first
 Reduction of cache interference
 Reduced CRPD
 WCRT estimate tightened

