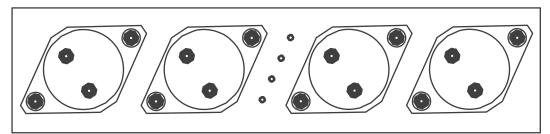
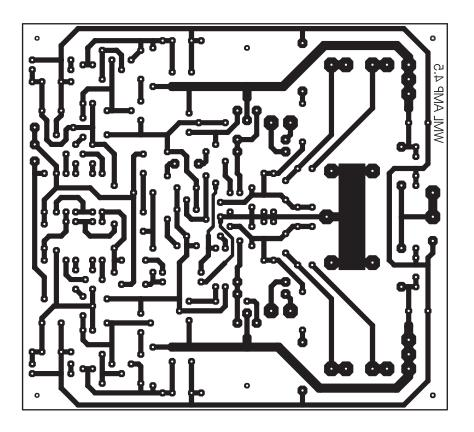


CIRCUIT BOARD LAYOUT (SOLDER SIDE VIEW)

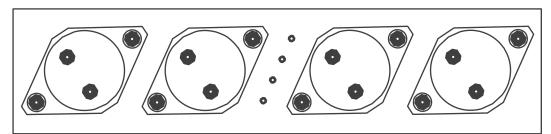


TEMPLATE FOR DRILLING HEAT SINKS FOR OUTPUT TRANSISTORS AND BIAS DIODES

THIS LINE MUST MEASURE 6 INCHES! IF IT DOES NOT, YOU HAVE USED THE WRONG PRINT SETTINGS IN THE ADOBE ACROBAT PRINT SETTINGS MENU



CIRCUIT BOARD LAYOUT (COMPONENT SIDE VIEW)



TEMPLATE FOR DRILLING HEAT SINKS FOR OUTPUT TRANSISTORS AND BIAS DIODES

THIS LINE MUST MEASURE 6 INCHES! IF IT DOES NOT, YOU HAVE USED THE WRONG PRINT SETTINGS IN THE ADOBE ACROBAT PRINT SETTINGS MENU